



DHA RAYA CONCEPT

DOWNTOWN

1ST TIME IN RAHPIA TOWN LAHORE











## Amenities





**Gym & Fitness Centre** 



**Swimming Pool** 



Spa & Wellness



**Gaming Zone** 



**Rooftop Garden** 



**Dining** 



**Room Service** 



**High Speed Internet** 



24/7 Electricity

#### **Walking Distance**











Imtiaz Maga Mall



#### **5 Minutes From**









Beaconhouse School




Bahria International Hospital





































### 1st - 9th Floor 1 Bed Luxury Service Apartment



#### **Pre-Launch Offer**



### Rate/Sqft 16,000 15,000

### Luxury 1 Bed Apartment Facing Park, Fountains & Eiffel Tower

Gross Sqft	20% Booking	20% Confirmation	30 Installments	Total
500	1,500,000	1,500,000	150,000	7,500,000
525	1,575,000	1,575,000	157,500	7,875,000
550	1,650,000	1,650,000	165,000	8,250,000
540	1,620,000	1,620,000	162,000	8,100,000

#### Luxury Studio Apartment

#### **Facing Eiffel Tower**

Gross Sqft	20% Booking	20% Confirmation	30 Installments	Total
365	1,095,000	1,095,000	109,500	5,475,000
400	1,200,000	1,200,000	120,000	6,000,000







Gross Sqft	20% Booking	20% Confirmation	30 Installments	Total
1,000	3,000,000	3,000,000	300,000	150,00,000





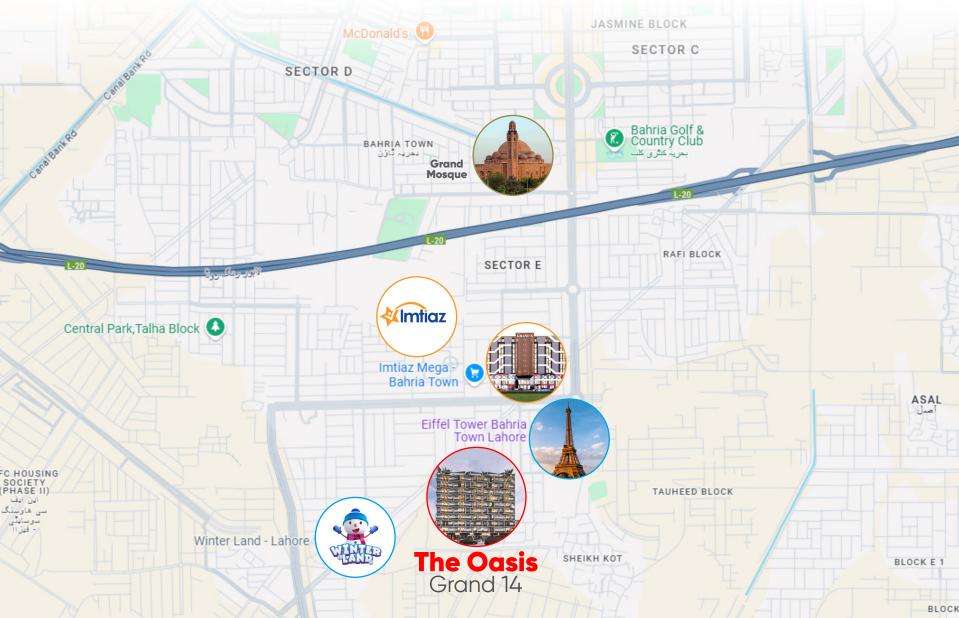


Gross Sqft	20% Booking	20% Confirmation	30 Installments	Total
2,000	6,000,000	6,000,000	600,000	30,000,000

## DOWNTOWN

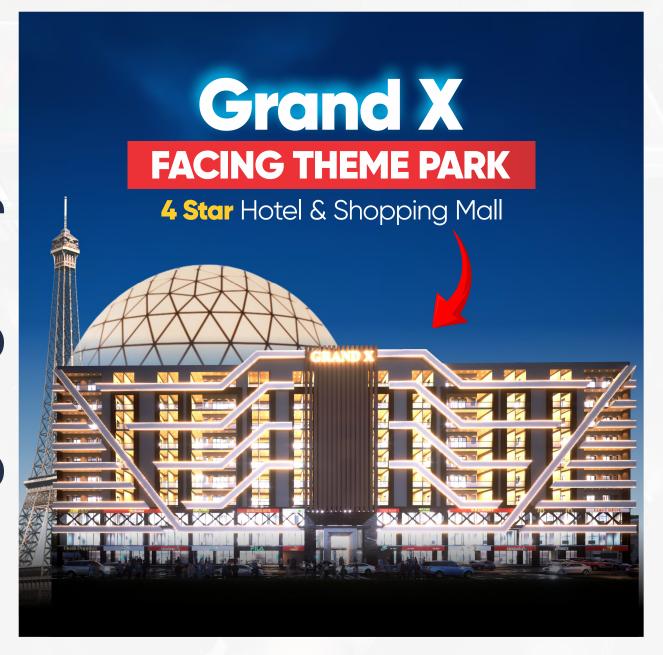
1ST TIME IN BAHRIA TOWN, LAHORE





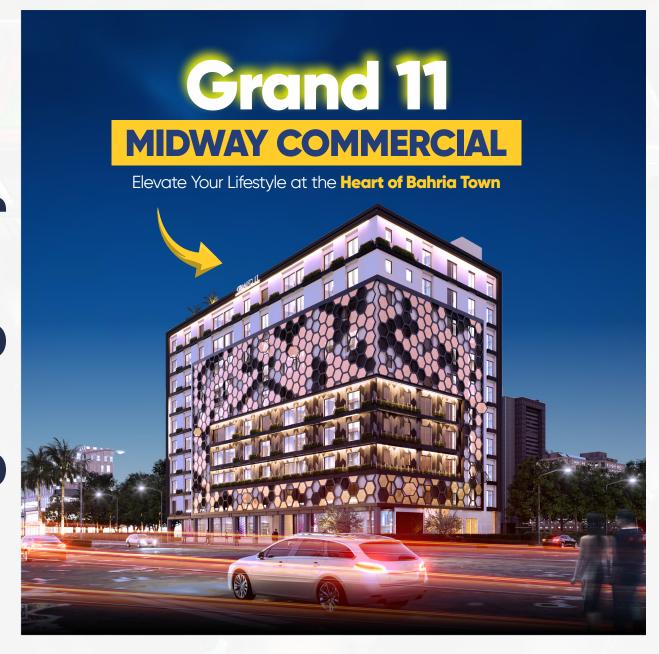
#### -1-5-0-'--W-I-D-E--A-Z-A-M--B-H-A-T-T-I--A-V-E-N-U-E **ROAD 50' WIDE** 10-MARLA COMME ROAD 60' WIDE ROAD 50' WIDE PARKING FOR F.P 110 CARS ROAD-240-WIDE 379 364 386 357 512 503 454 435 ROAD AGO' MIDE 513 502 455 434 387 356 10' WIDE WAL 521 494 3rd Largest Masjid In The Pakistan & 7th Largest Masjid In The World PARKING 45' WIDE **PUBLIC** WINTER LAND BUILDING ROAD 28.58 K ROAD 40' WIDE 183184 SCHOOL/COLLEGE 78.21-K ROAD 40' WIDE 131132 157158 ROAD 40' WIDE 73 86 99 112 EIFFEL TOWER (35' X 65') **Park** Buildup 202 0 39.02-K 49 AD 119144 80 105 106 ROAD 40' WIDE RO 79/18 79/1 251 JOHAR BLOC ROAD 40' WIDE 281 338 309 10-MARLA PLOTS (35'x65') ROAD 40' WIDE ROAD 40' WIDE & Al-Nasia 1 Minute Drive From Ring Road 33 33 33 33 339/5 RESERVE LAND

# **Projects** Ongoing





# Projects Ongoing





# Projects Ongoing

